FLYUX Prototype V2 Annotations for Developers & Stakeholders

Key Points

Rachael Cole - 28/02/2021

- #23B439 (green) is for confirmations

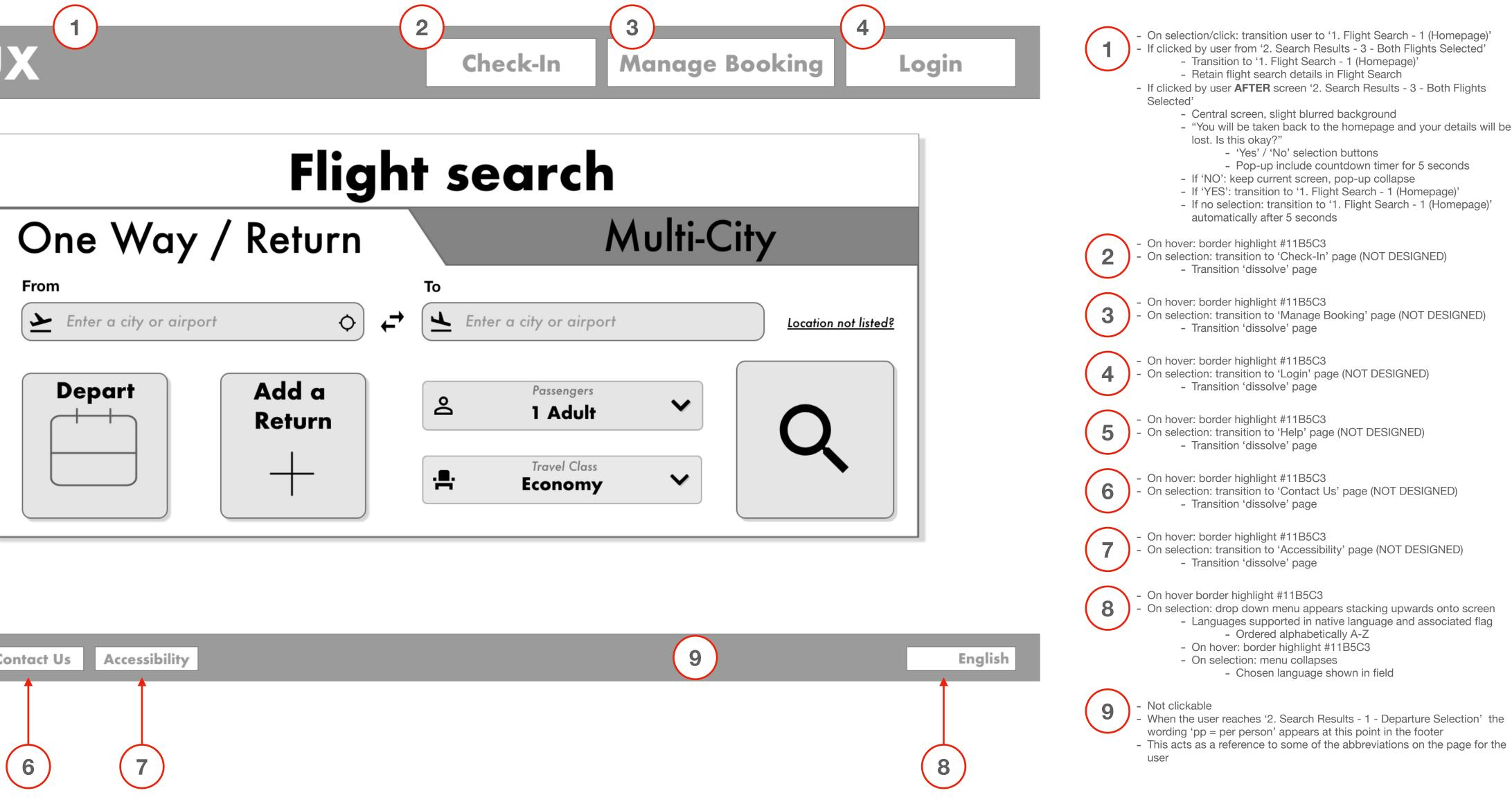
- #11B5C3 (blue) is for hover functions to indicate to the user where they are

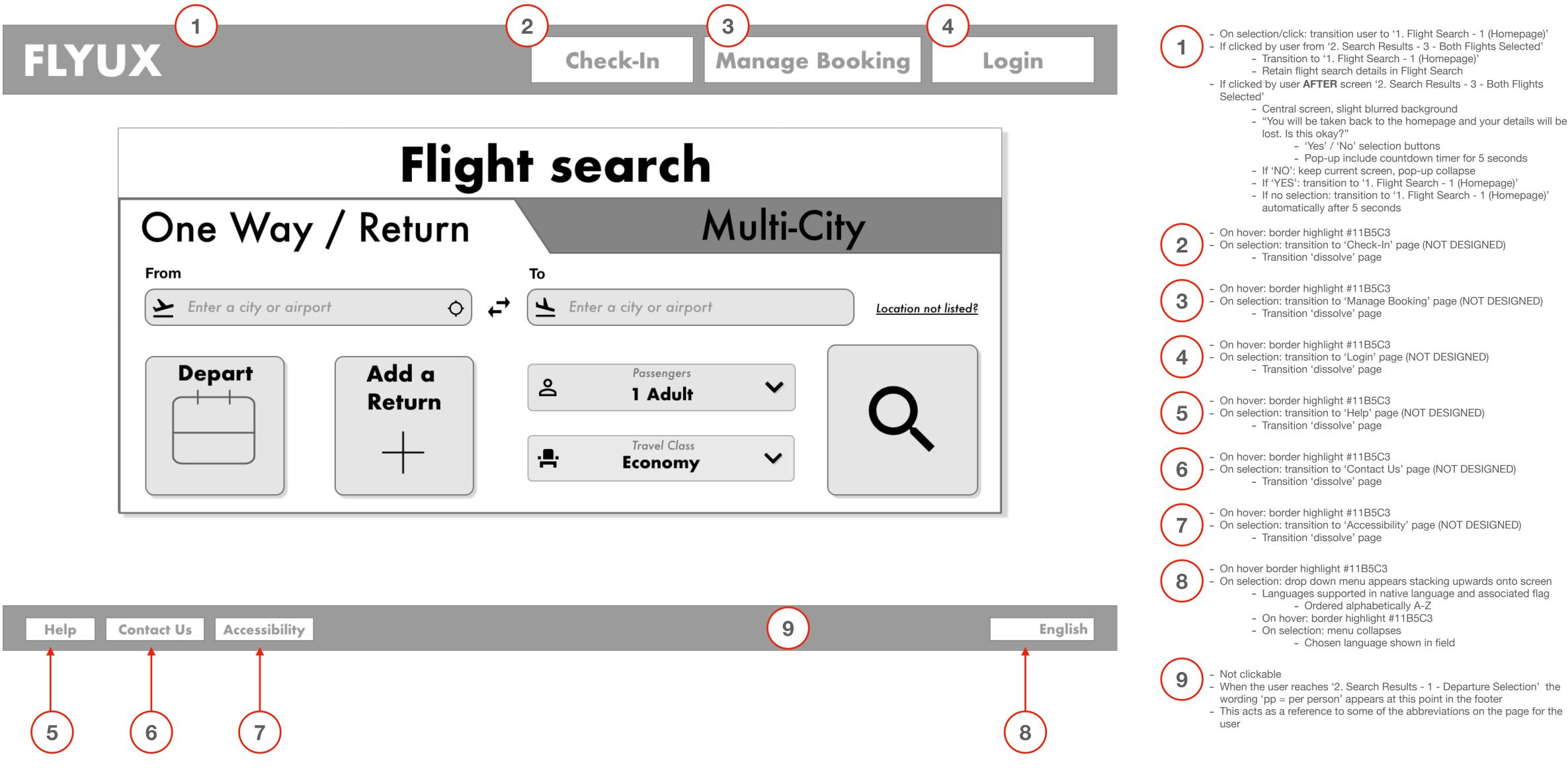
- As this is a desktop prototype, 'on selection' will always be referring to the action of the user clicking (this prototype will be adapted for tablet use and mobile use in later iterations)

- Actionable buttons are defined with shadowing to encourage the user to click (x = 3, y = 3, no blur)



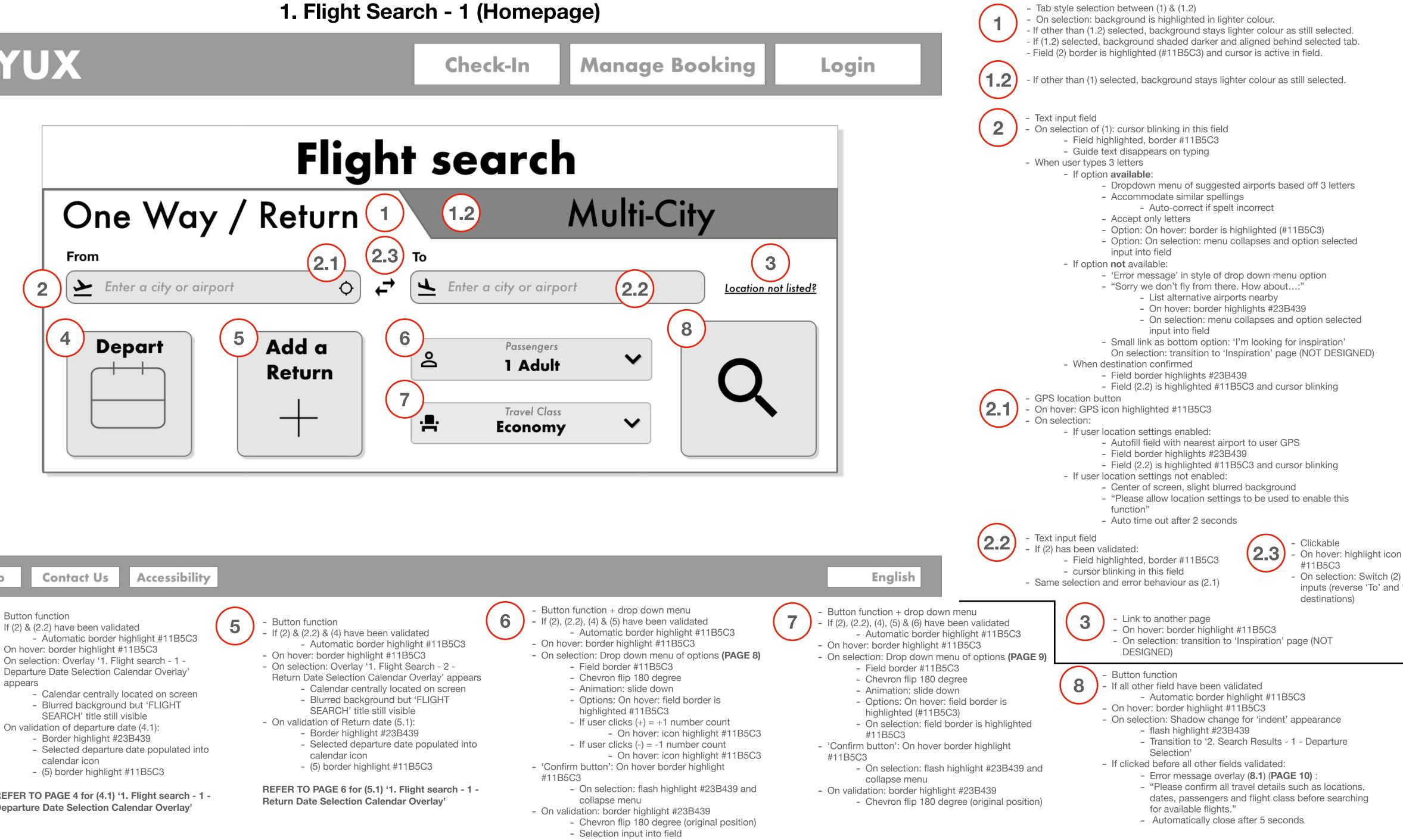


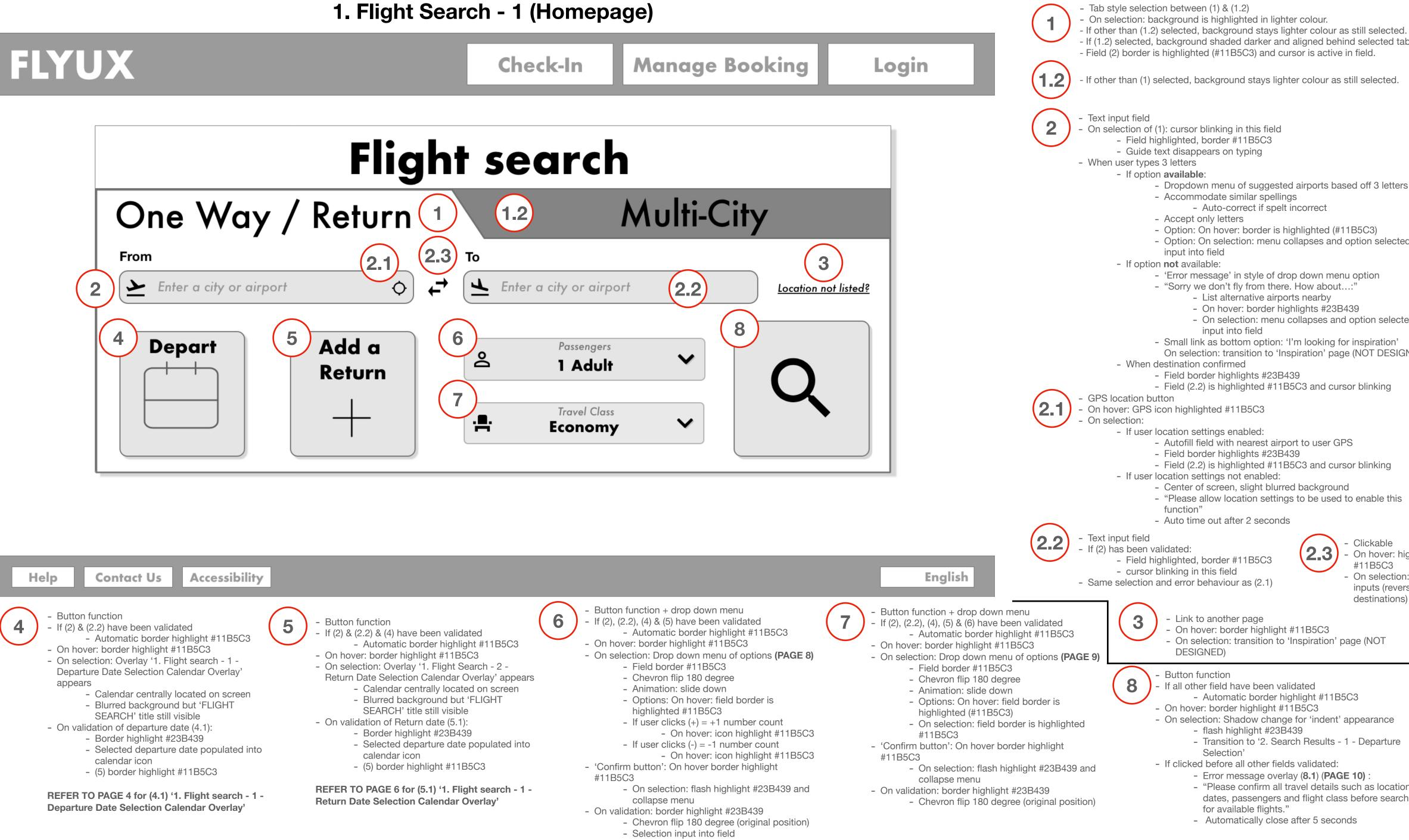












- On selection: Switch (2) and (2.2) inputs (reverse 'To' and 'From'





1. Flight search - 1 - Departure Date Selection Calendar Overlay

					(4.3)				1.2				
			0 day	/s	/	Dep	part	20	21 ~				×
4 • Previ	ous Month	J	anuar	' y ~					F	ebruc	iry ~	Next A	Aonth 🗲 🔽
Мо	Τυ	We	Th	Fr	Sa	Su	Mo	Τυ	We	Th	Fr	Sa	Su
28	29	30	31	1	2	3	1	2	3	4	5	6	7
4	5	6	7	8	9	10	8	9	10	11	12	13	14
11	12	13	14	15	16	17	15	16	17	18	19	20	21
18	19	20	21	22	23	24	22	23	24	25	26	27	28
25	26	27	28	29	30	31	1	2	3	4	5	6	7

4.1

(4.1)

- Interactive calendar
- Always 2 months to view
- Overlay in front of 'Flight Search' fields
 - Blurs background except for 'Flight Search' title, Header and Footer
- Calendar is not moveable
- On hover dates: highlighted with dark circle as background
- On selection: dark circle stays on date selected and the circle border is highlighted #23B439
 - (4.5) changes to reference no. of days selected
 - Do not allow more than 1 date to be selected
- On validation: calendar automatically closes 3 seconds after date selection
 - Transition to validated (4) '1. Flight Search 2 -Departure Date Selected
 - Animation: fade back to '1. Flight Search 2 -Departure Date Selected'
 - No change of screen, only change of state - (4) is autofilled with the chosen date
- If user clicks on 'x' in RH corner:
 - If date selected: Closes calendar and (4) is autofilled.
 - If **no** date selected: Closes calendar and (4) is not autofilled.
- If opened again from validated (4), ensure dates that were selected are still visible for the user's reference

Functionality stays the same on all calendars

Drop down menu

4.2

4.3

- Only show current year and next year
- Allows user to easily switch to next year if looking to book in advance
- On hover: highlight #11B5C3
- On selection: drop down menu with current year already in field
 - Chevron rotates 180 degrees to 'open' state
 - Option: on hover: highlight #11B5C3
 - Option: on selection: autofill field
 - Update calendar below to correct dates, keep months that user was looking at
- Drop down menu
- Automatically shows month of departure for date selected and following month
- Allows user to easily change to a later month without having to click through a lot of months
- On hover: highlight #11B5C3
- On selection: drop down menu with months in order Jan>Dec with current month automatically block filled #11B5C3
 - Chevron rotates 180 degrees to 'open' state
 - Animation: slide down
 - Option: on hover: highlight #11B5C3
 - Option: on selection: autofill field with selected month
 - Update calendar below to correct dates and days
 - Show following or preceding month depending on whether user has changed the first or second month displayed.
 - Animation: slide up

1. Flight Search - 1 - Departure Date Selection Calendar - Date selected



Click through arrows

Allows user to click through to the next month to see different dates

- On hover: highlight #11B5C3
- On selection:
 - RH arrow
 - Moves the user on to the next month
 - Initial later month now becomes the month
 - on the LH side (2 months to view)
 - Calendar updates to correct dates and aligns with days of the week
 - LH arrow
 - Moves the user to the previous month
 - Initial 'first' month now becomes the month on the RH side (2 months to view)
 - Calendar updates to correct dates and aligns with days of the week

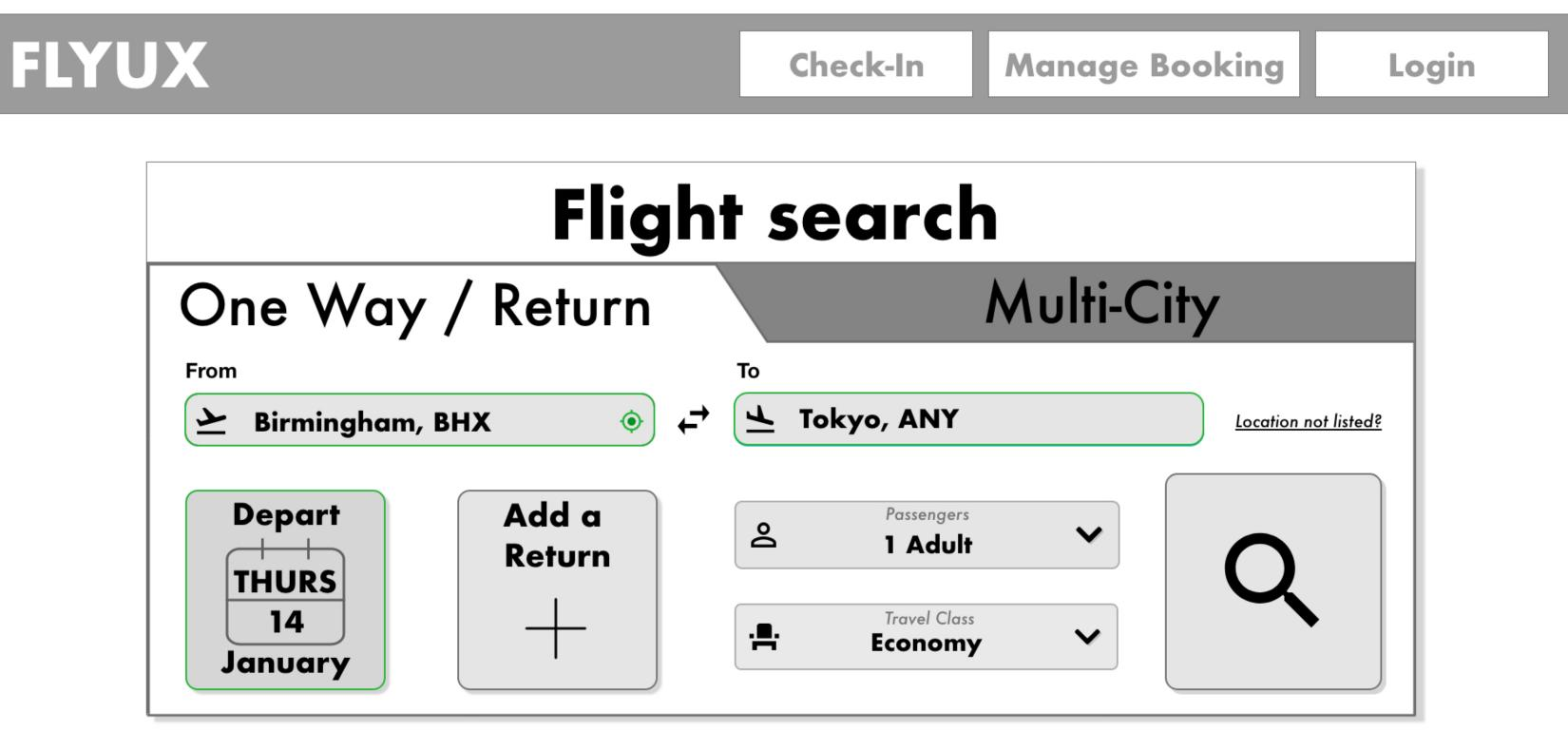
Not clickable 4.5

4.4

- Dependent on (4.1) interactions - Shows how many days the user is travelling for
- As there is only 1 departure date this figure will always state '1 day'



1. Flight Search - 2 - Departure Date Selected





English



1. Flight Search - 2 - Return Date Selection Calendar Overlay

					(4.3			(4.2	1	_			~						E		h		~		h					
				1 day			Ret	Urn	20	21 ~				^					4.5		19	J	5	ec		SU					
(4.4)	•	us Month		anuar	·y ~					F	ebruc		Next A	Month	4.4	One	WL.	-	4.5	-	-	_									
	Μο	Τυ	We	Th	Fr	Sa	Su	Mo	Τυ	We	Th	Fr	Sa	Su	\sim					16 da	ys		Ret	urn	20	21 ~				>	<
	28	29	30	31	1	2	3	1	2	3	4	5	6	7		-	<	Previous Mont	th J	anua	r y ~					F	ebruc	iry ~	Next A	Month 📏	L
-	4	5	6	7	8	9	10	8	9	10	11	12	13	14			M	o Tu	J We	Th	Fr	Sa	Su	Mo	Τυ	We	Th	Fr	Sa	Su	Ľ
-	4	5	0		0	7	10	0	7	10		12	13	14			28	2	9 30	31	1	2	3	1	2	3	4	5	6	7	Ľ
	11	12	13	14	15	16	17	15	16	17	18	19	20	21			4	5	6	7	8	9	10	8	9	10	11	12	13	14	h
	18	19	20	21	22	23	24	22	23	24	25	26	27	28			11	12	2 13	14	15	16	17	15	16	17	18	19	20	21	N
	25	26	27	28	29	30	31	1	2	3	4	5	6	7			18	19	9 20	21	22	23	24	22	23	24	25	26	27	28	
	Interactive Title has c		o 'Return'														25	20	6 27	28	29	30	31	1	2	3	4	5	6	7	

5.1

- Title has changed to 'Return - Always 2 months to view
- Overlay in front of 'Flight Search' fields
 - Blurs background except for 'Flight Search' title, Header and Footer
- Calendar is not moveable
- Departure date (4.1) is already highlighted based on selection
- (4.5) is automatically '1 day' as departure date selected
- On hover dates: highlighted with dark circle as background and in-between dates also highlighted with light shade background to show the days the user is travelling over
- On selection: dark circle stays on date selected and the circle border is highlighted #23B439
 - (4.5) changes to reference no. of days travelling
 - Do not allow more than 1 return date to be selected
 - Dates in-between departure and return have background highlighted in a continuous form to indicate the days the user will be away for.
 - Lighter shade background that slightly obscures/fades dates travelling for
- On validation: calendar automatically closes 3 seconds after date selection
 - Transition to validated (4) & (5) '1. Flight Search 3 -Return Selected'
 - Animation: fade back to '1. Flight Search 3 Return Selected'
 - No change of screen, only change of state
 - (5) is autofilled with the chosen date
 - (5) border is highlighted #23B439
 - (6) border is highlighted #11B5C3
- If user clicks on 'x' in RH corner:
 - If date selected: Closes calendar and (5) is autofilled.
 - If **no** date selected: Closes calendar and (5) is not autofilled.
- If opened again from validated (5), ensure dates that were selected are still visible for the user's reference

Same functionality as '1. Flight search - 1 - Departure Date Selection Calendar Overlay'

- Drop down menu
- Only show current year and next year
- Allows user to easily switch to next year if looking to book in advance
- On hover: highlight #11B5C3
- On selection: drop down menu with current year already in field
 - Chevron rotates 180 degrees to 'open' state
 - Option: on hover: highlight #11B5C3
 - Option: on selection: autofill field
 - Update calendar below to correct dates, keep months that user was looking at
- Drop down menu
- Automatically shows month of departure for date selected and following month
- Allows user to easily change to a later month without having to click through a lot of months
- On hover: highlight #11B5C3
- On selection: drop down menu with months in order Jan>Dec with current month automatically block filled #11B5C3
 - Chevron rotates 180 degrees to 'open' state
 - Animation: slide down
 - Option: on hover: highlight #11B5C3
 - Option: on selection: autofill field with selected month
 - Update calendar below to correct dates and days
 - Show following or preceding month depending on whether user has changed the first or second month displayed.
 - Animation: slide up



4.2

1. Flight Search - 2 - Return Date Selection Calendar - Date Selected

Click through arrows 4.4

Allows user to click through to the next month to see different dates

- On hover: highlight #11B5C3
- On selection:
 - RH arrow
 - Moves the user on to the next month
 - Initial later month now becomes the month
 - on the LH side (2 months to view) - Calendar updates to correct dates and
 - aligns with days of the week
 - LH arrow
 - Moves the user to the previous month
 - Initial 'first' month now becomes the month on the RH side (2 months to view)
 - Calendar updates to correct dates and aligns with days of the week



- Not clickable - Dependent on (5.1) interactions
- Shows how many days the user is travelling for

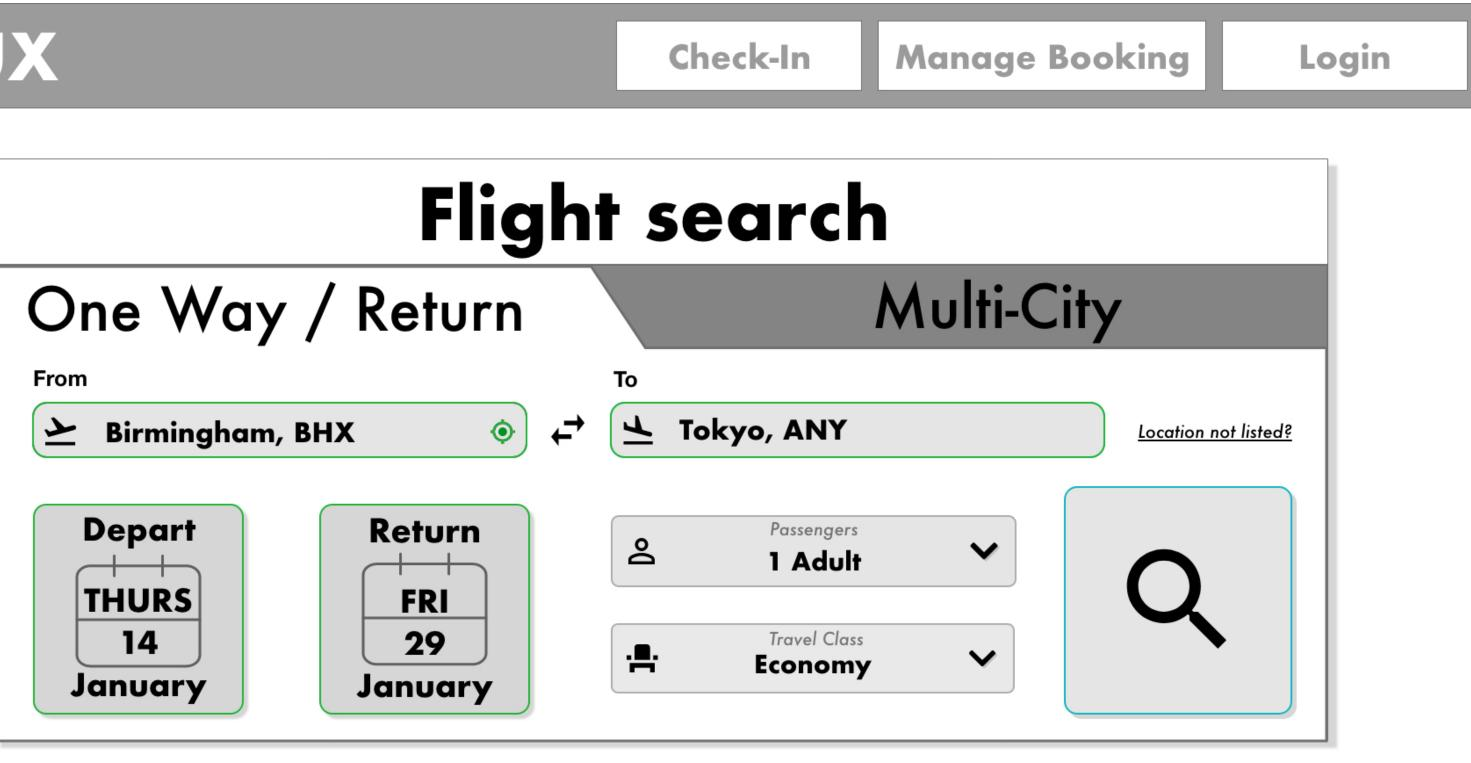






1. Flight Search - 3 - Return Selected

FLYUX



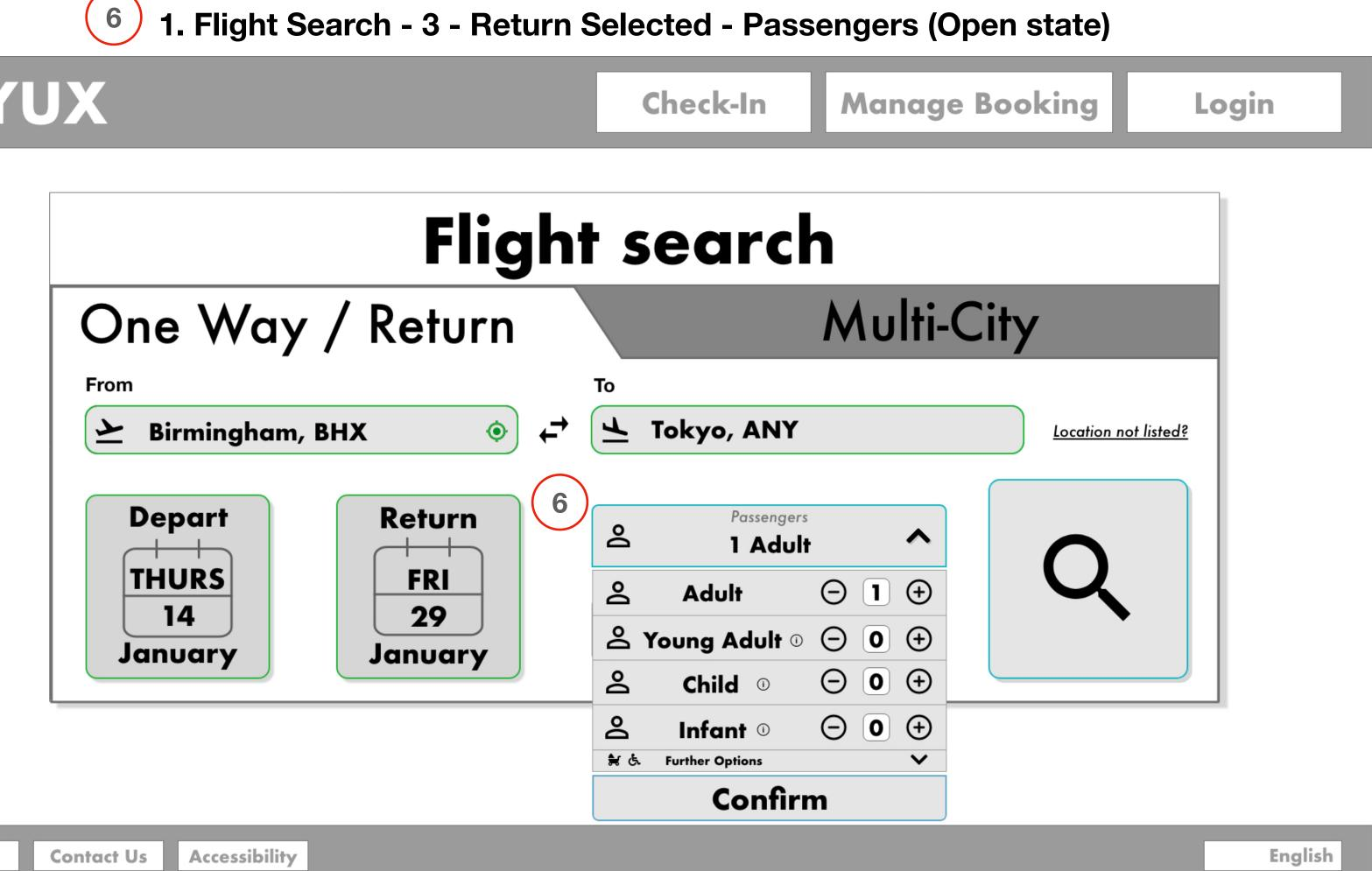
Help Contact Us Accessibility			
	Help	Contact Us	Accessibility

English




FLYUX

Help



Passengers (Validated state)

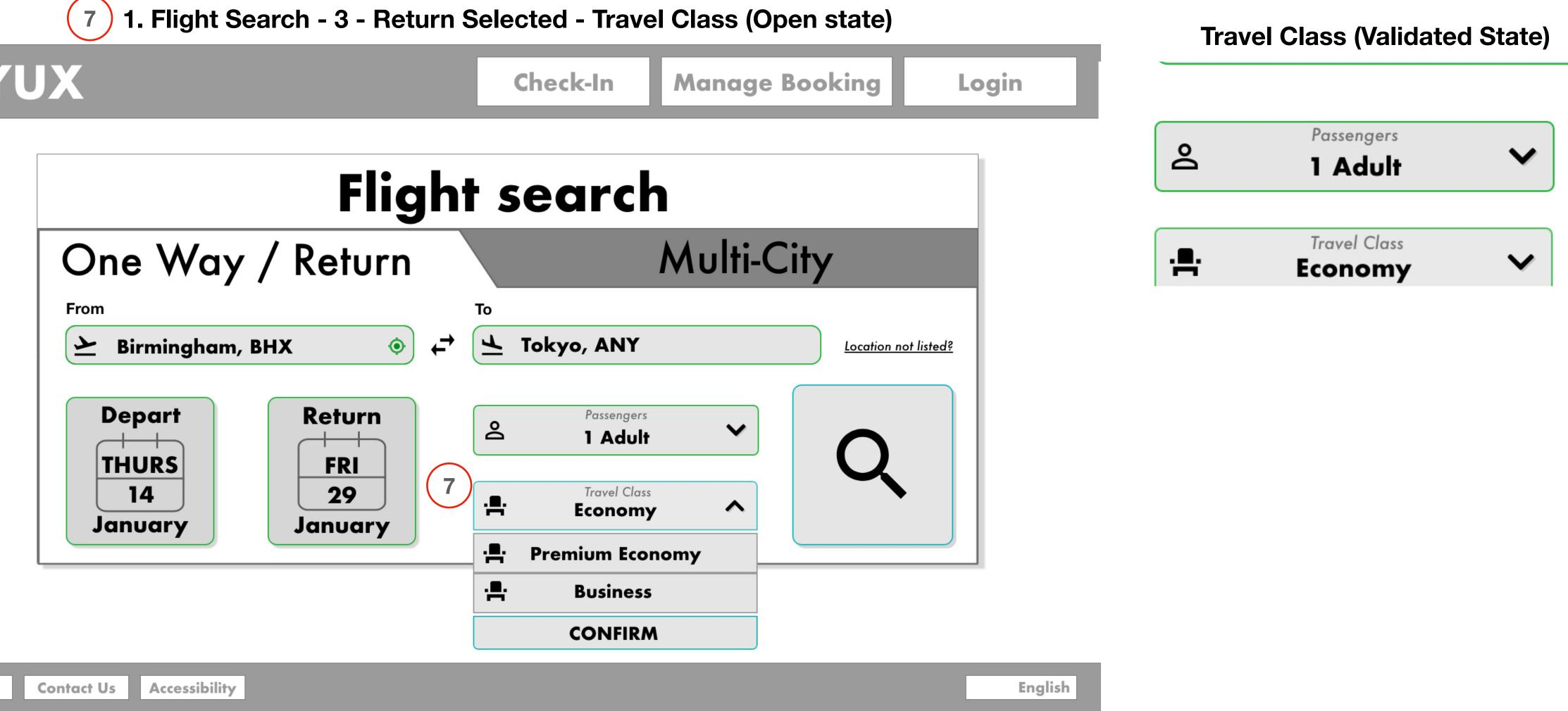






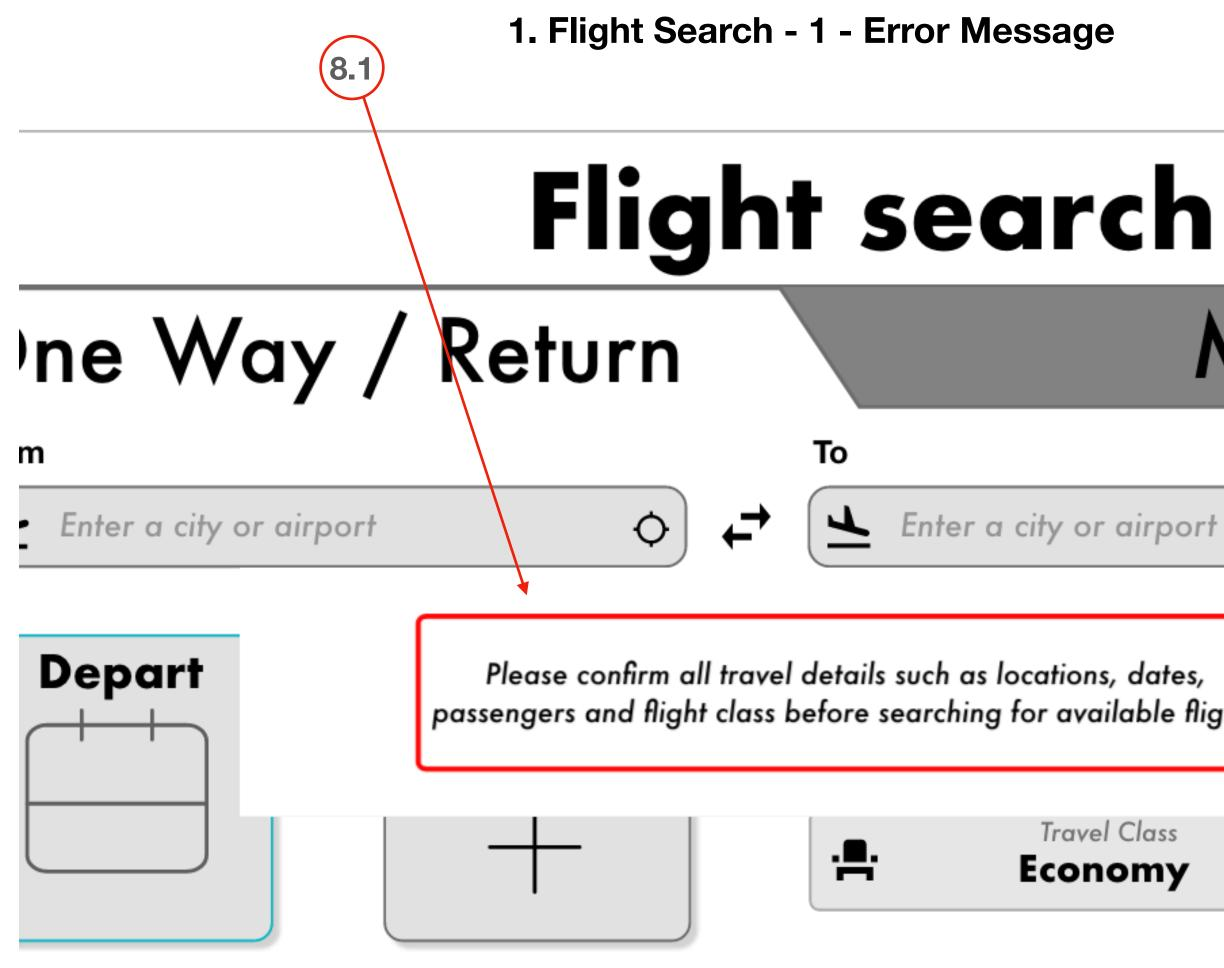
FLYUX

Help







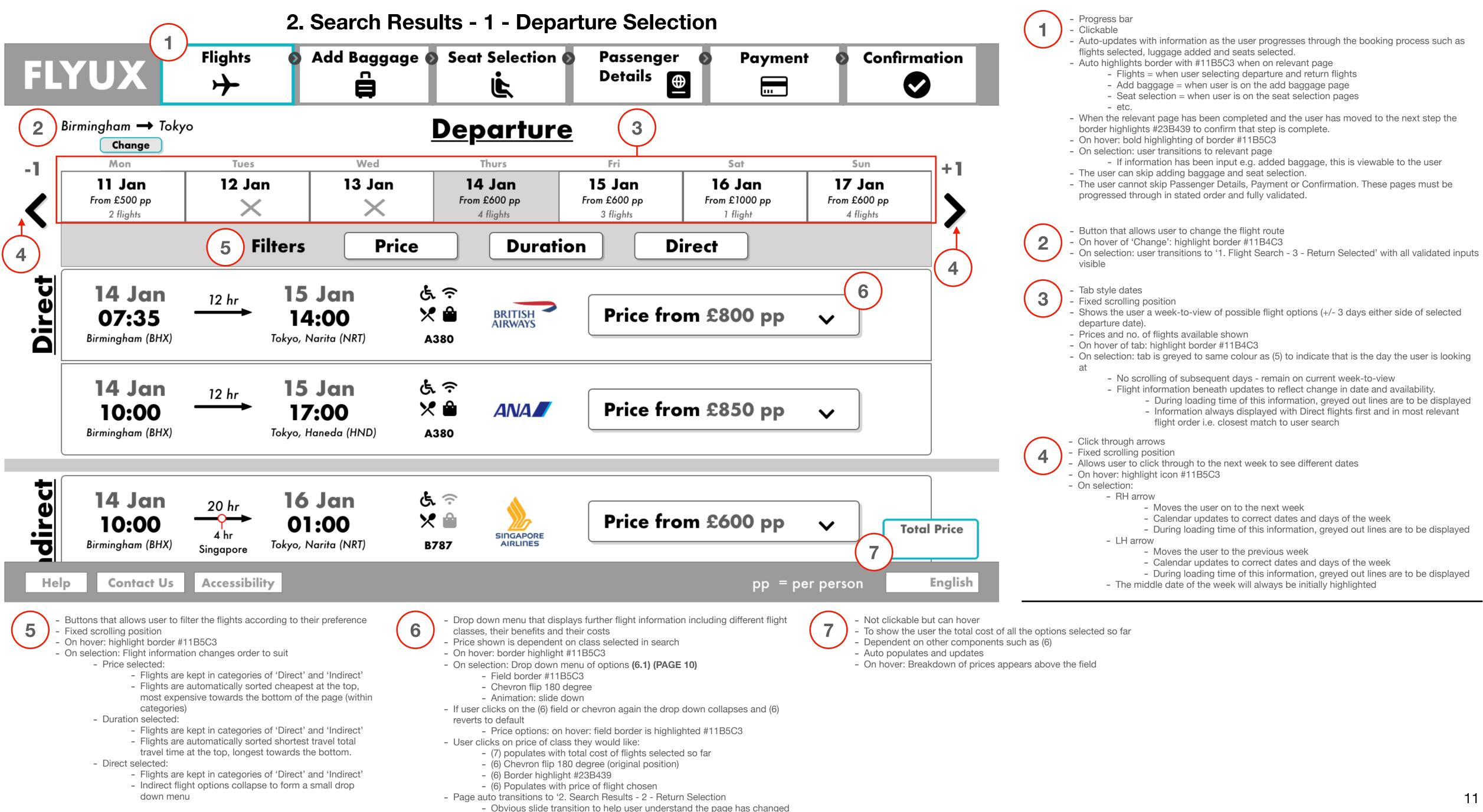


8.1

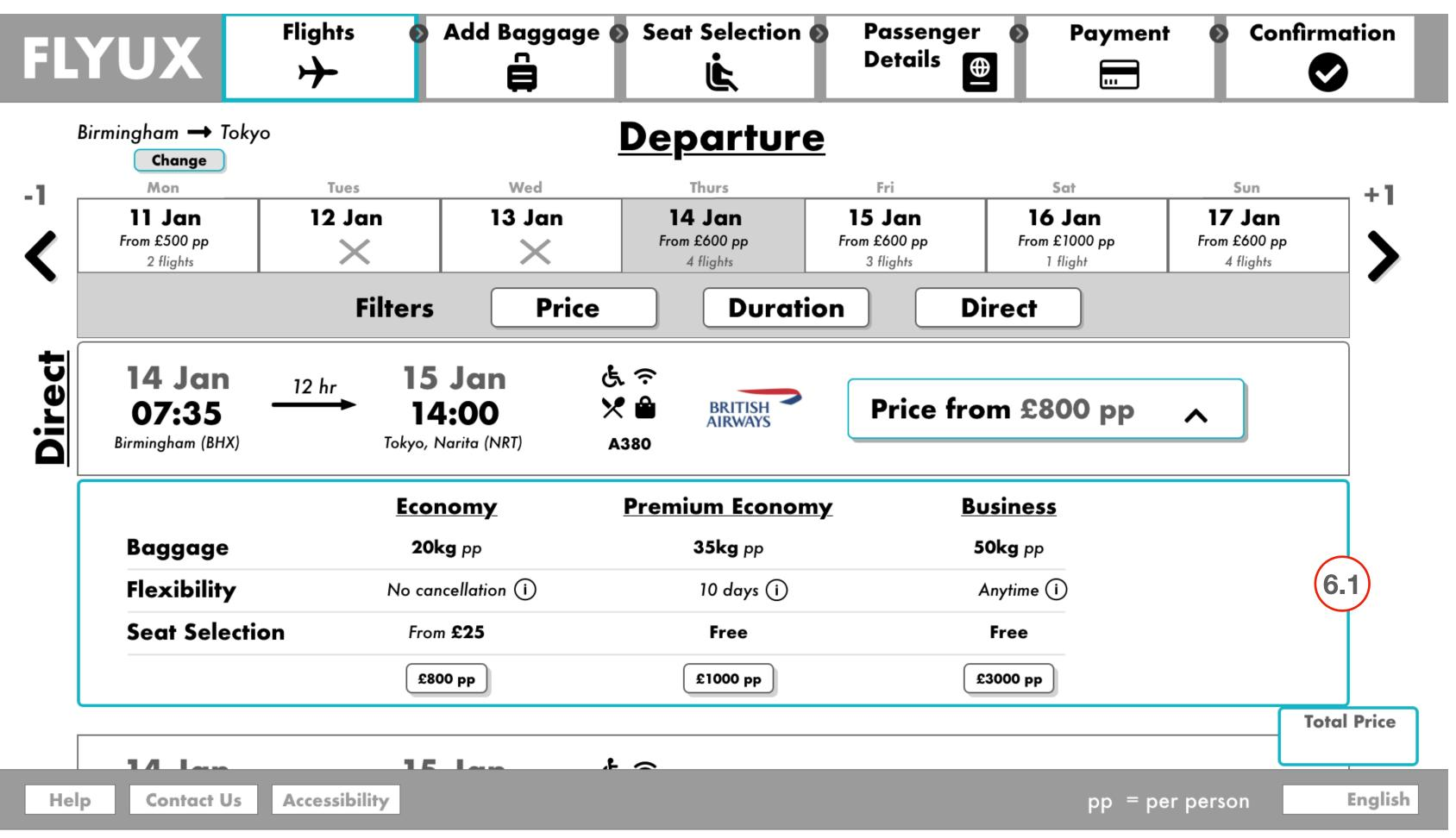
Multi-City

irport		<u>Lo</u>
×		
dates, Ible flights.		(
ilass my	~	

- Appears when the search function (8) is selected however the relevant information to perform the search has not been input
- Text variable to guide the user to where there is incorrect or missing information - "Please confirm [information missing] before searching for available flights.
 - If there is a technical issue, please get in touch here."
 - If user clicks on 'here': transition to 'Contact Us' page
 - Highlight fields with missing input with red border
- Message in image above only appears when no information has been input - Message will auto time-out after 4 seconds but fields with missing input remain with red border until validated
- Key information that **must** be input before search function (8)
 - (2) Flying from
 - (2.2) Destination
 - (4) Departure date
- (5) is not a critical input
- If (8) is selected the auto fill of '1 ADT' for (6) and 'Economy' (7) will be used in the search function



2. Search Results - 1 - Departure Selection - Open Flight Details (Direct)

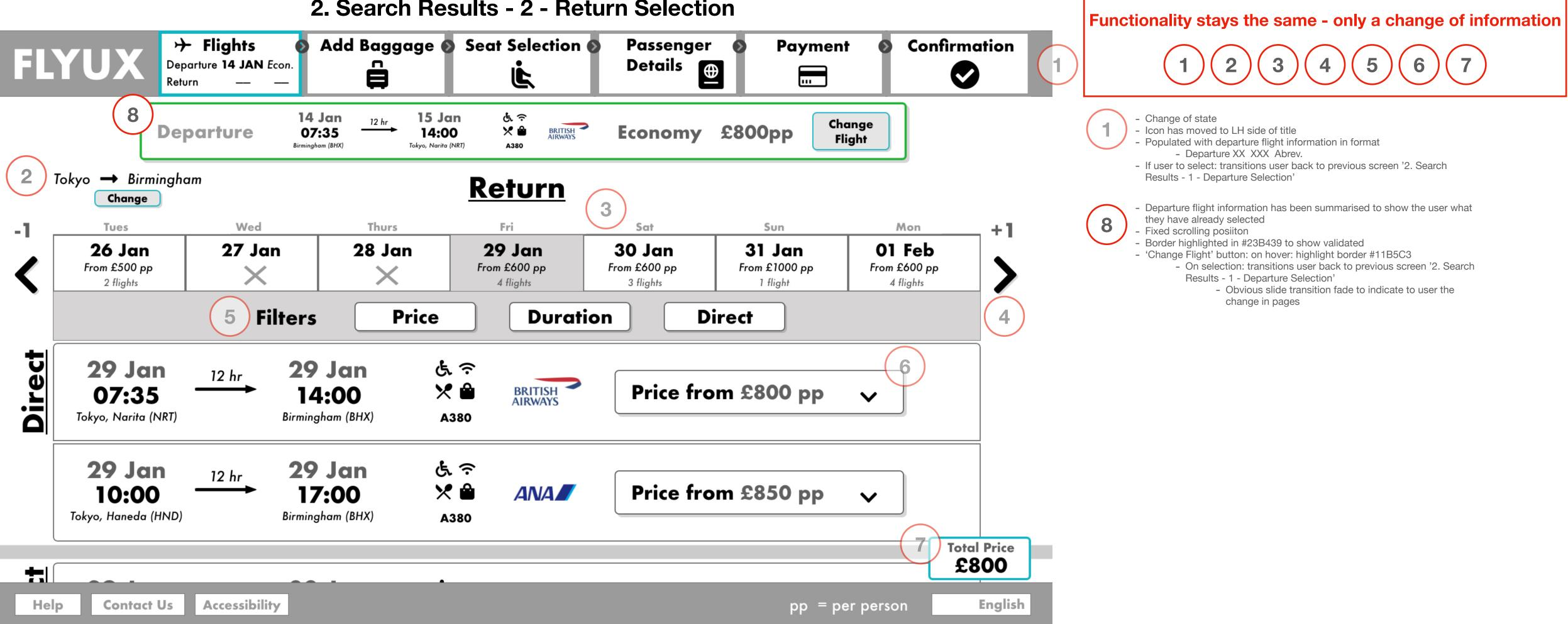


- Information shown as part of drop down menu component (6)
- Page scrolls to ensure the flight summary and flight details are central and visible to the user.
- If user scrolls without collapsing (6) it will automatically collapse when the flight is no longer visible to them on the screen.
- 'l' icon interactive

(6.1)

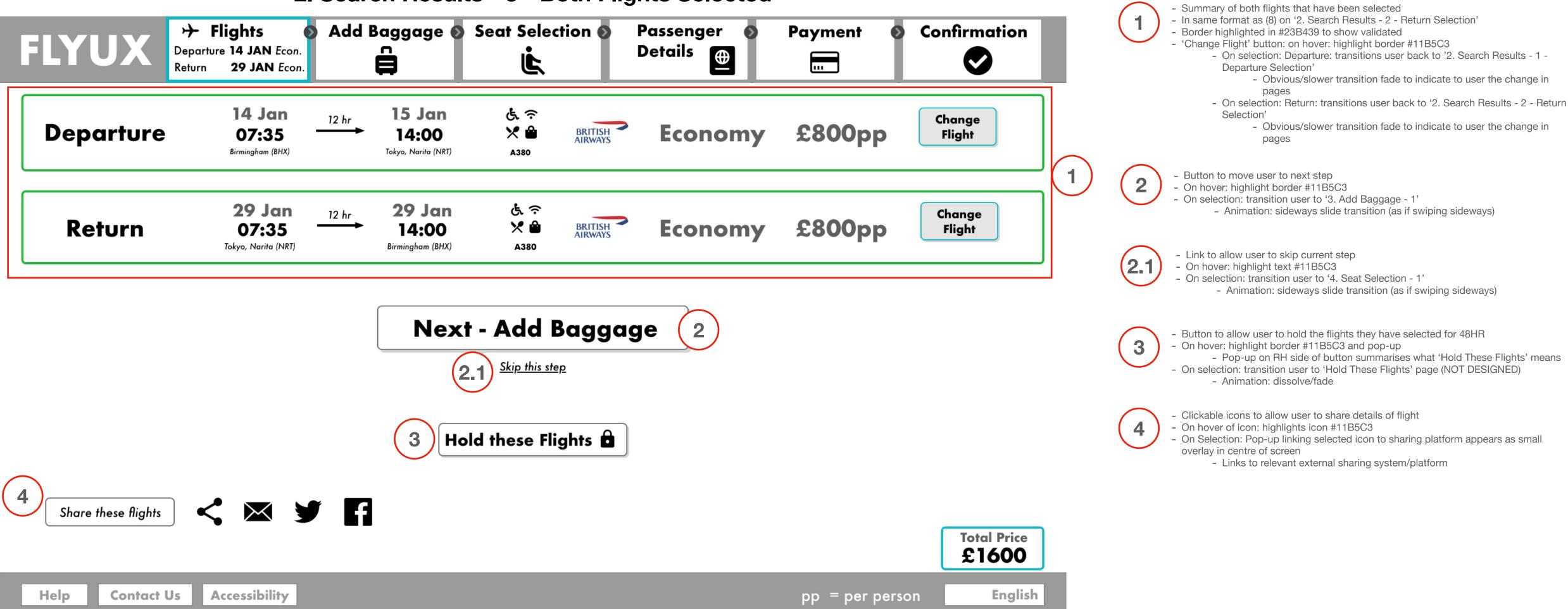
- On hover: highlights #11B5C3
 - Information relating to cancellation fees appears on RH side of box to clarify the options for the user
- Price options: on hover: field border is highlighted #11B5C3
- User clicks on price of class they would like:
 - (7) populates with total cost of flights selected so far
 - (6) Chevron flip 180 degree (original position)
 - (6) Border highlight #23B439
 - (6) Populates with price of flight chosen
- Page auto transitions to '2. Search Results 2 Return Selection
 - Obvious fade/transition to help user understand the page has changed

2. Search Results - 2 - Return Selection



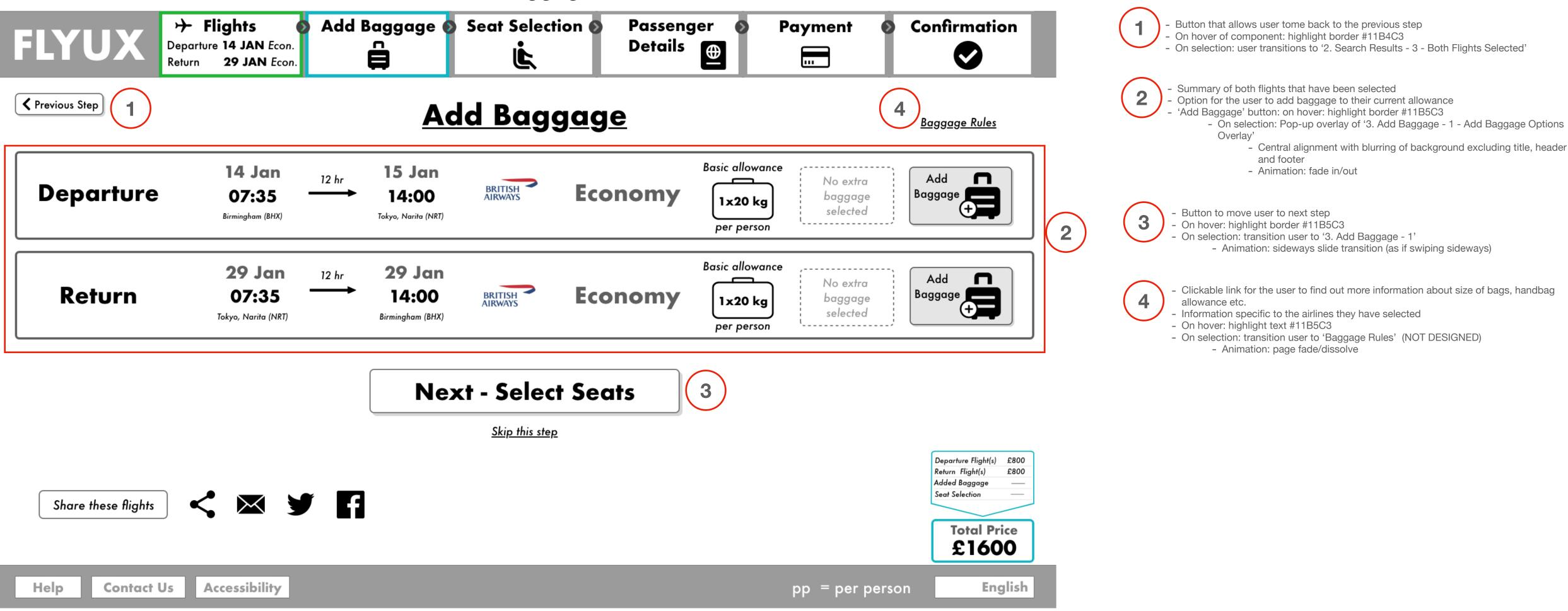
2. Search Results - 3 - Both Flights Selected

FLYUX	→ Flights Departure 14 JAN Econ. Return 29 JAN Econ.	Add Baggage 🔊	Seat Selection 🔊	Passenger Details
Departure	14 Jan 07:35 Birmingham (BHX)	12 hr 15 Jan 14:00 Tokyo, Narita (NRT)	 Image: Association of the second s	Econom
Return	29 Jan 07:35 Tokyo, Narita (NRT)	12 hr 12 hr 14:00 Birmingham (BHX)	 Image: Association of the second s	Econom

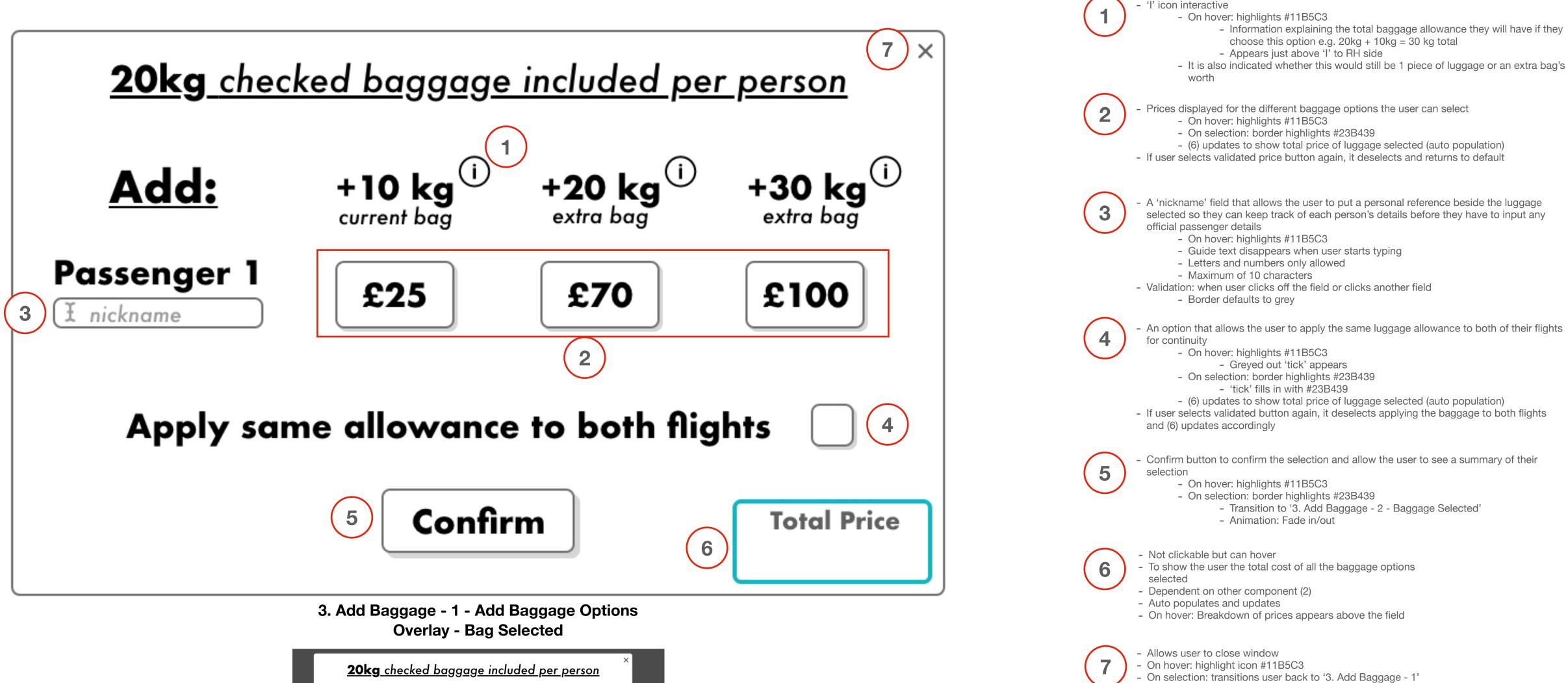




3. Add Baggage - 1



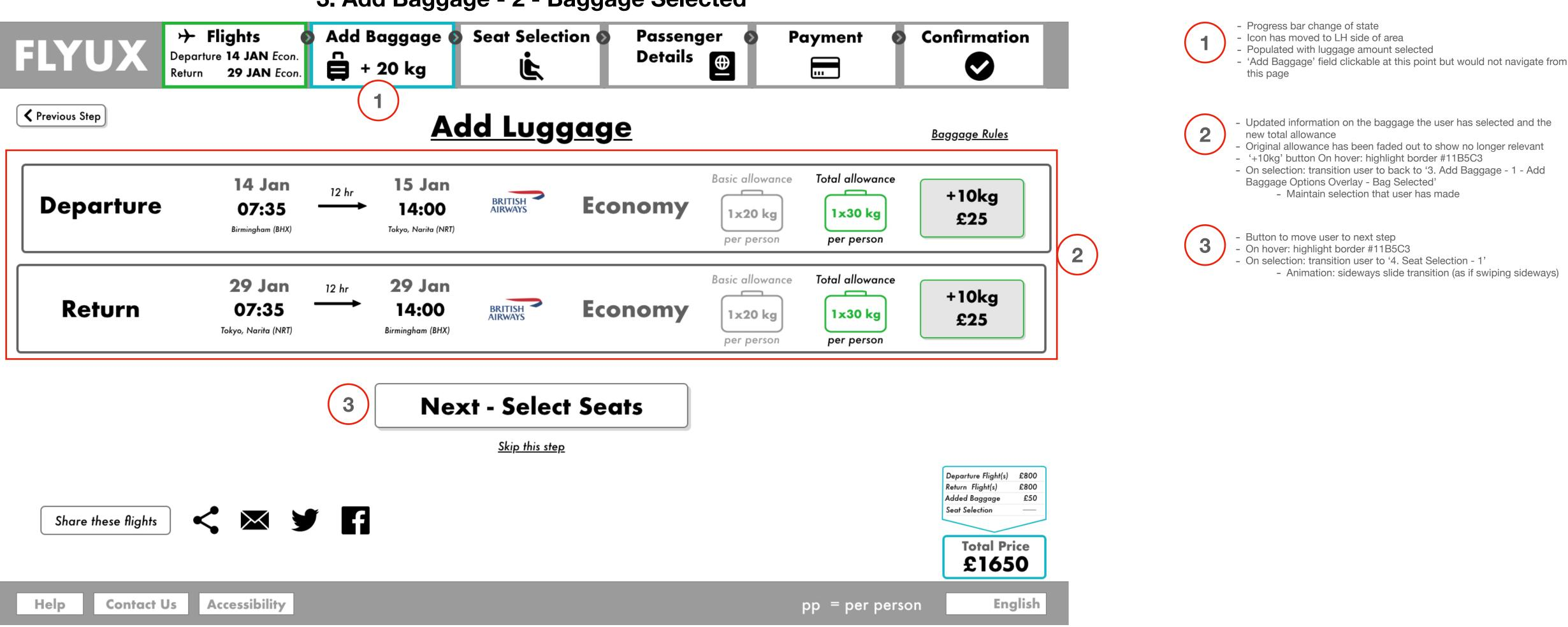
3. Add Baggage - 1 - Add Baggage Options Overlay



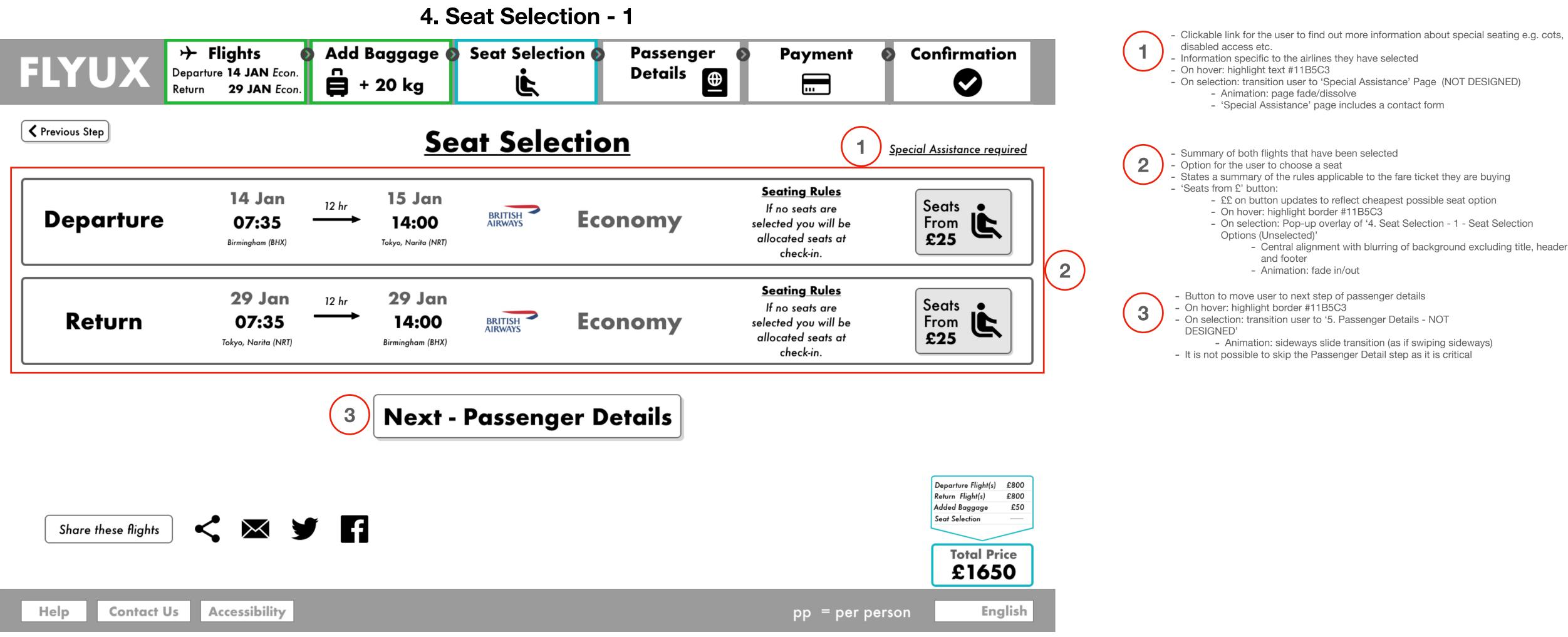
<u>20kg chec</u>	<u>ked baggage</u>	<u>included per</u>	× person					
<u>Add:</u>	+10 kg ⁽ⁱ⁾	+ 20 kg ⁽ⁱ⁾	+30 kg ⁽ⁱ⁾					
Passenger 1	£25	£70	£100					
Apply san	Apply same allowance to both flights 🗸							
Confirm Total Price £25								

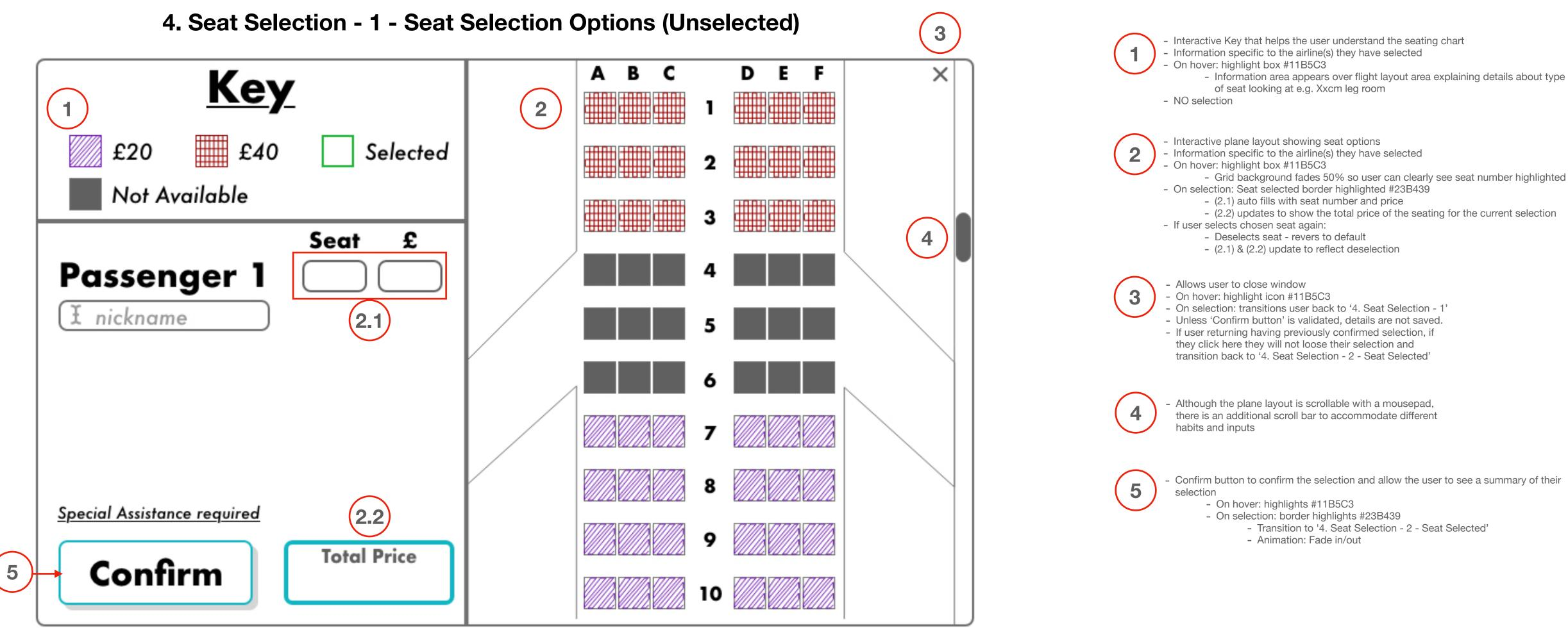
- Unless 'Confirm button' is validated, details are not saved.
- If user returning having previously confirmed selection, if they click here they will not loose their selection and
- transition back to '3. Add Baggage 2 Baggage Selected'

3. Add Baggage - 2 - Baggage Selected





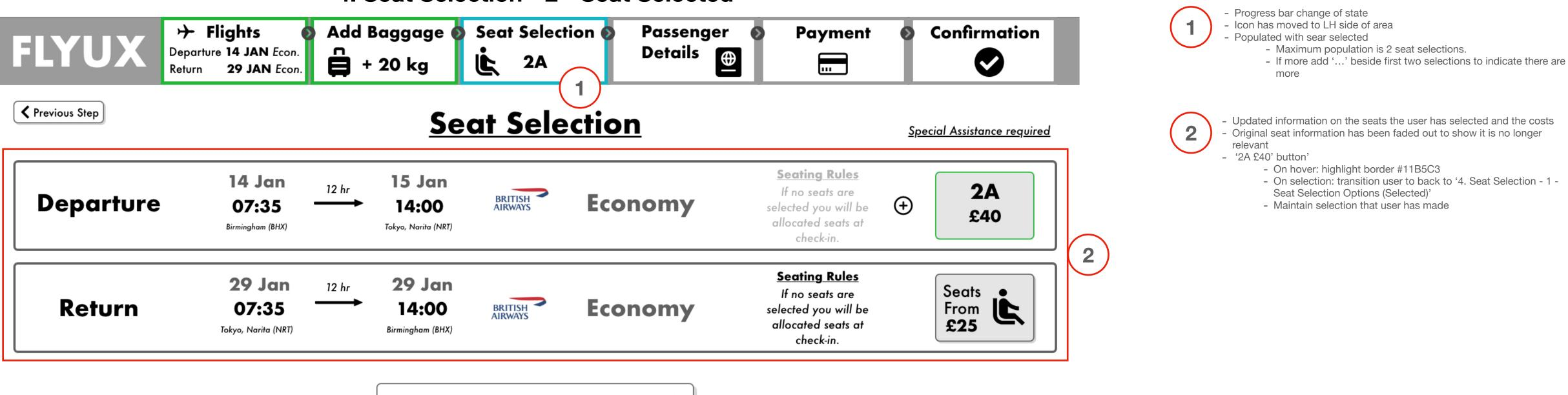




4. Seat Selection - 1 - Seat Selection Options (Selected)

<u>Key</u>	
£20 £40 Selected	24
Passenger 1 2A £40	
I nickname	5
	6
Special Assistance required	8
Confirm Total Price £40	9 10

4. Seat Selection - 2 - Seat Selected



Next - Passenger Details







5. Passenger Details - NOT DESIGNED



Passenger Details

THE END

Thank you for you time.



Help Contact Us Accessibility

< Previous Step

This is as far as the prototype has got :)



